### Living in a warmer world: Climate change impacts on Auckland

### LIVING IN A WARMER WORLD



How a changing climate will affect our lives

JIM SALINGER (ed.)

Dr Jim Salinger, School of Environment University of Auckland j.salinger@auckland.ac.nz



### Outline

- Our changing climate
- Future projections: Auckland
- Impacts: Extremes
- Agriculture and Health
- Oceans and fisheries
- Pacific Communities our front yard







How a changing climate will affect our lives

JIM SALINGER (ed.)

### Contents

#### Foreword Rt Hon Helen Clark,

Administrator, United Nations Development Programme	7
Introduction Jim Salinger	9

#### PART ONE: WHAT NATURE IS TELLING US

1	Biodiversity: How will wildlife fare as the globe-warms? Terry L. Root	17
2	Coral reefs	27
	Ove Hoegh-Guldberg	
3	The response of insects to climate change	38
	Nigel R. Andrew and John S. Terblanche	

#### PART TWO: WATER

4	Climate and water
	Francis Chiew
5	Glaciers and climate
	Jim Salinger and Trevor Chinn
6	Rising sea level and our coastal society
	John A. Church
7	Water resources

Samantha J. Capon

51	LIVING IN A
	WARMER WORLD



How a changing climate will affect our lives

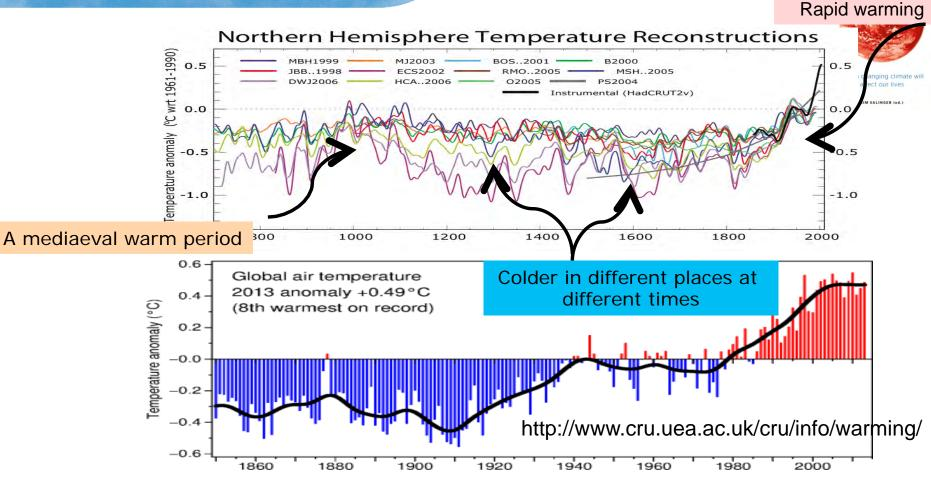
JIM SALINGER (ed.)

PART THREE: FOOD	
8 Wheat Mark Howden, Steve Crimp, Scott Chapman, Roberto Ferrise, Marco Bindi	100
9 Grasslands Peter Lane, Brendan Cullen, Matthew Bell, Karen Christie, Richard Rawnsley, Richard Eckard	120
<b>10</b> Viticulture and wine Greg V. Jones	134
11 Livestock Richard Eckard, Matthew Bell, Karen Christie, Richard Rawnsley	144
12 Marine fisheries Alistair J. Hobday	158
PART FOUR: HEALTH	
<ul> <li>13 Heatwaves and health <i>Glenn McGregor</i></li> <li>14 Climate and the spread of infectious diseases, present and future <i>Anthony J. McMichael</i></li> </ul>	174 186
OUR FUTURE: DECISIONS WE NEED TO MAKE NOW	
<b>15</b> Confidence, consensus and the uncertainty cops – tackling risk-management in climate change <i>Stephen H. Schneider</i> Postscript <i>Terry L. Root</i>	99
16 Dangerously political news modia framinan	214
17 Ethical issues	27
Index 24	40

61

74

87



LIVING IN A WARMER WORLD

222 THE UNIVERSITY

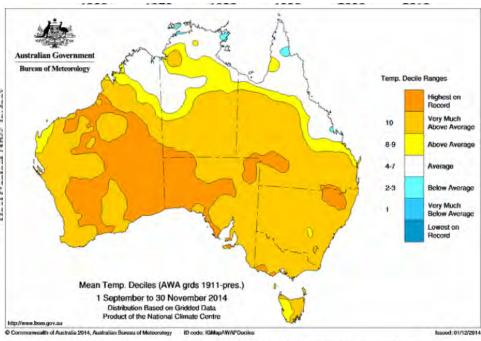
OF AUCKLAND

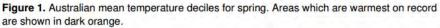
- Little Ice Age a time of cooler climate lasting 250 years
- Temperatures have warmed 0.85°C from 1850
- Warming is unequivocal

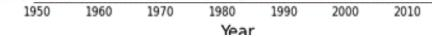
- 2014 on course to be one of hottest, possibly hottest, on record at +0.57°C above the 1961-1990 average; – WMO 4 December:
- Global heat in the oceans down to 2 km the hottest;
- Spring 2014 was Australia's warmest on record;
- Mean temperatures were 1.67 °C above average;
- NZ not heading for any record, currently running at +0.3°C above the 1961-1990 average.



LIVING IN A WARMER WORLD









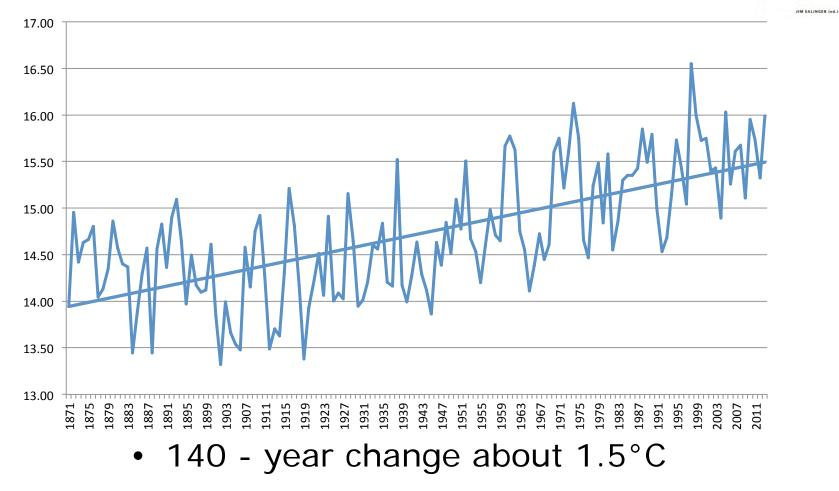
# Annual mean temperature

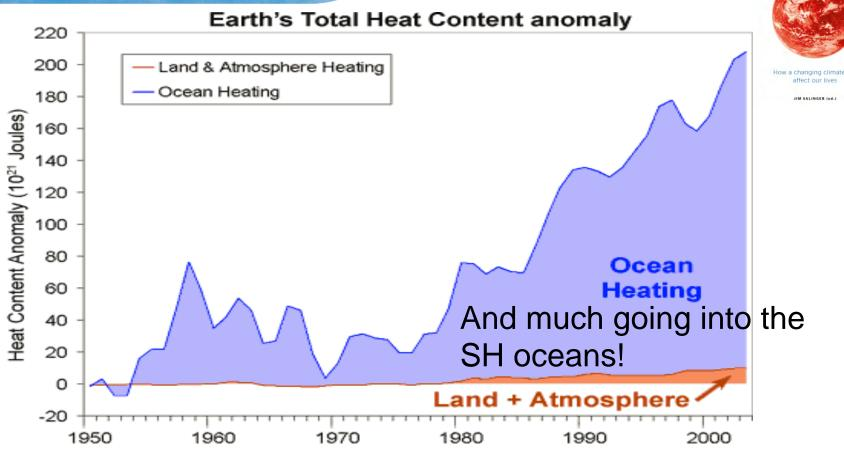
LIVING IN A WARMER WORLD

How a changing climate will affect our lives

222 THE UNIVERSITY

OF AUCKLAND



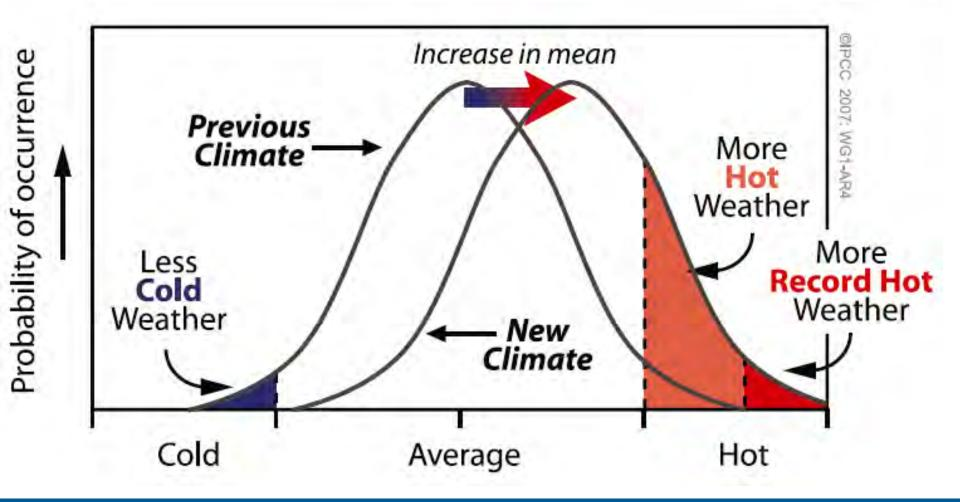


- More than 90% of the energy accumulating in the climate system between 1971 and 2010 has accumulated in the ocean;
- Land temperatures remain at historic highs while ocean temperatures continue to climb.



LIVING IN A

WARMER WORLD

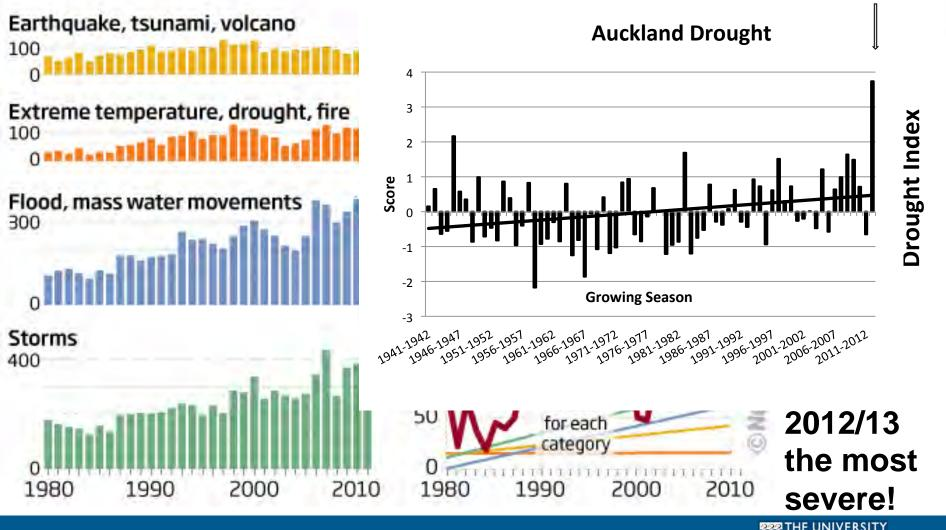




LIVING IN A WARMER WORLD

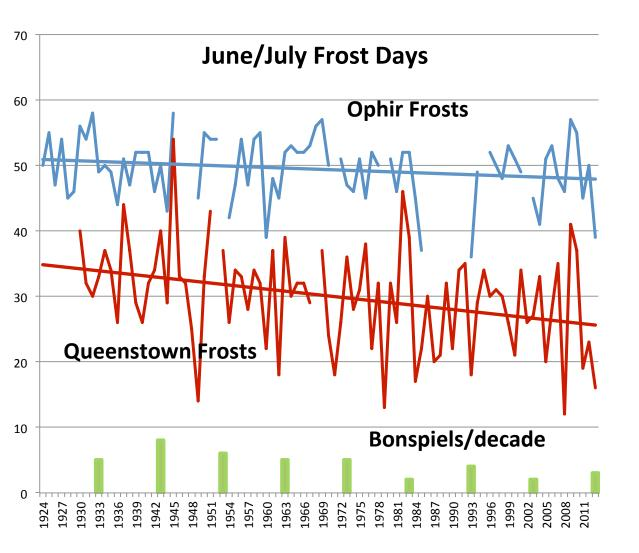
> How a changing climate wil affect our lives


Natural disasters are more frequent than 30 years ago - and are costing us more



OF AUCKLAND

LIVING IN A WARMER WORLD





- Bonspiels
   require a
   minimum of 13
   cm of ice on the
   Idaburn Dam;
- Records from the 1880s show a trend from 8/ decade to 2-3/ decade now.







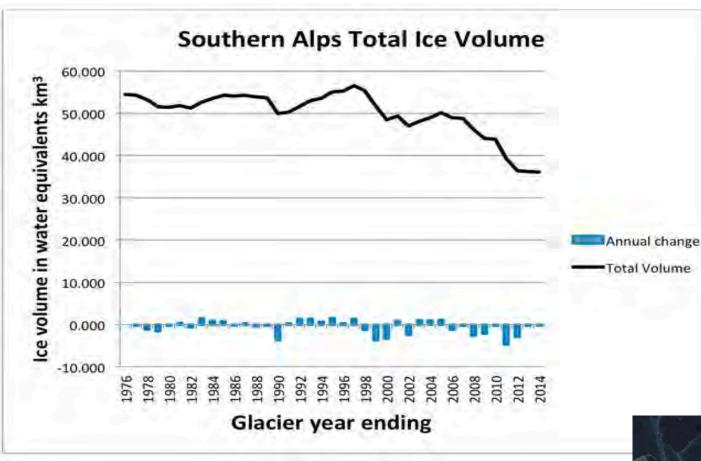
LIVING IN A

### Source: Jan Wright, PCE 2014

Source: adapted from Anthony Cramp, Flickr, CC-BY-2.0.

Figure 4.2 The Franz Josef Glacier has both retreated and thinned since 1865. Lines and shading showing the extent of the glacier in 1865 have been added.



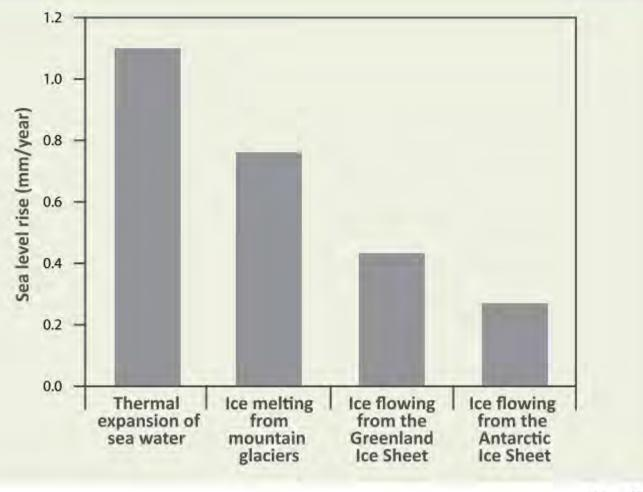


Ice volume changes Southern Alps (water equivalents) km<sup>3</sup>

- 34% reduction 1976 2014: 54.5 to 36.1 km<sup>3</sup>;
- 1890s 100 to 170 km<sup>3</sup> ~ 20% of 1890s;
- + 2 deg C reduced to ~ 15 km<sup>3</sup>; 10 % of 1890s!



LIVING IN A



LIVING IN A WARMER WORLD



How a changing climate will affect our lives

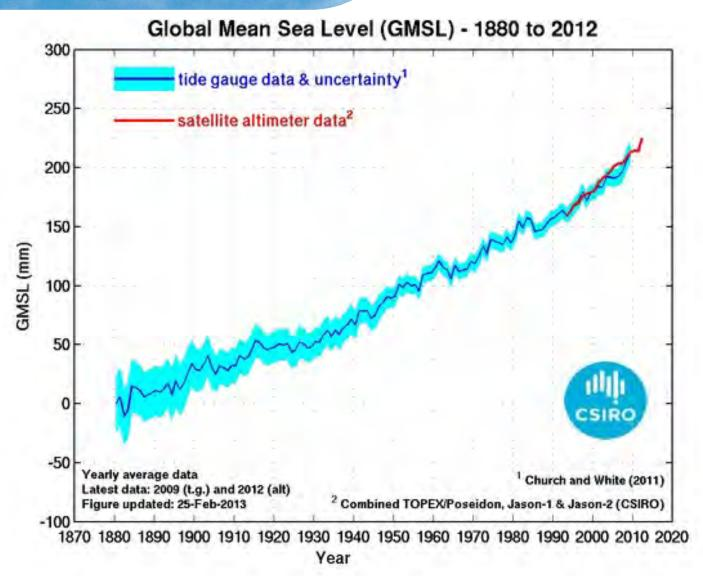
JIM SALINGER (ed.)

Source: PCE 2014

Data: IPCC.

### Contributions to Sea Level Rise







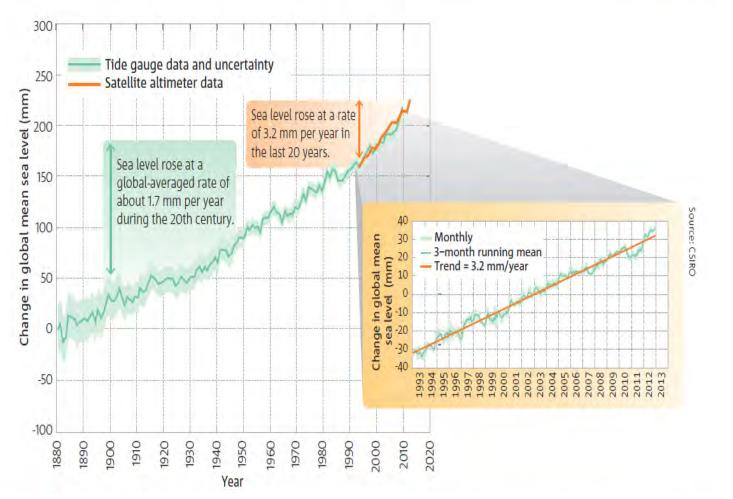
OF AUCKLAND

LIVING IN A

WARMER WORLD

How a changing climate affect our lives

JIM SALINGER (ed.)



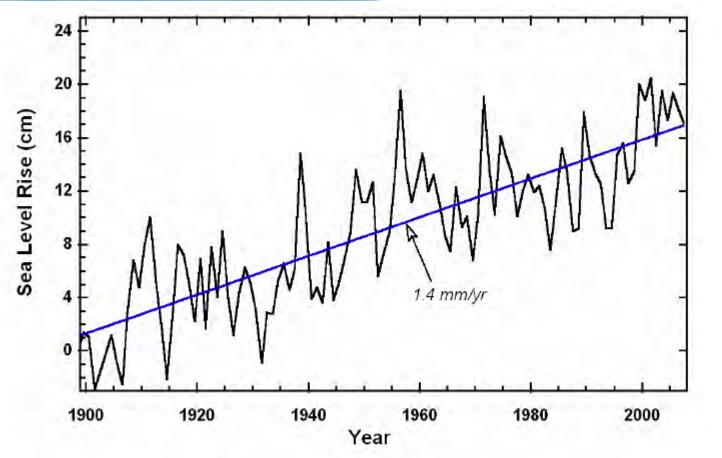
- Sea level has been fairly stable over the last few millennia;
- It has risen 225 mm since 1880; the rate is increasing in the last decades.



LIVING IN A WARMER WORLD

> How a changing climate affect our lives

> > JIM SALINGER (ed.)



LIVING IN A WARMER WORLD

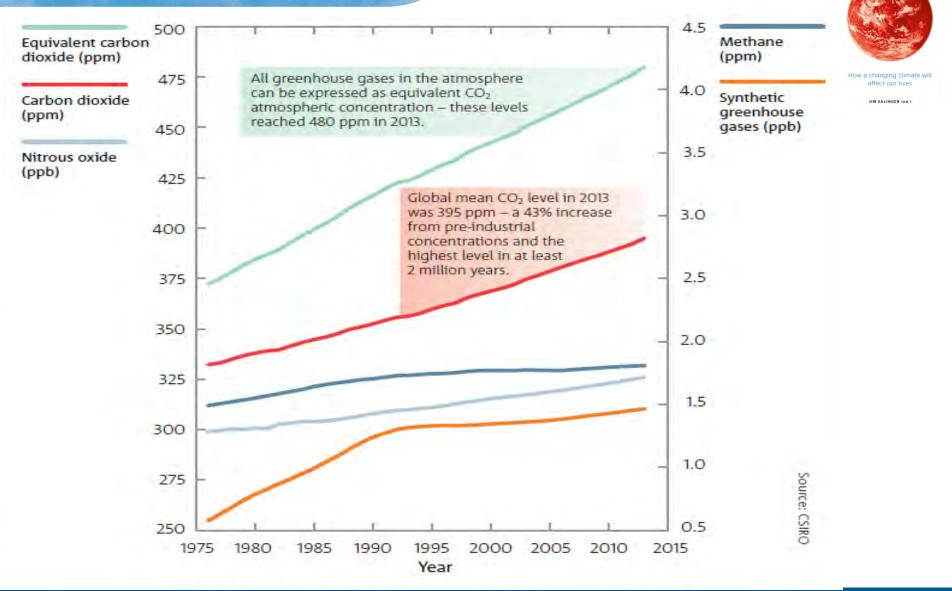


Port of Auckland tide gauge

The rise in annual mean sea level (black line) recorded at the Port of Auckland (Waitemata) gauge over the period 1899 to 2007 relative to the mean level around 1900. The long term linear trend of 1.4 mm/yr is shown by the straight blue line.

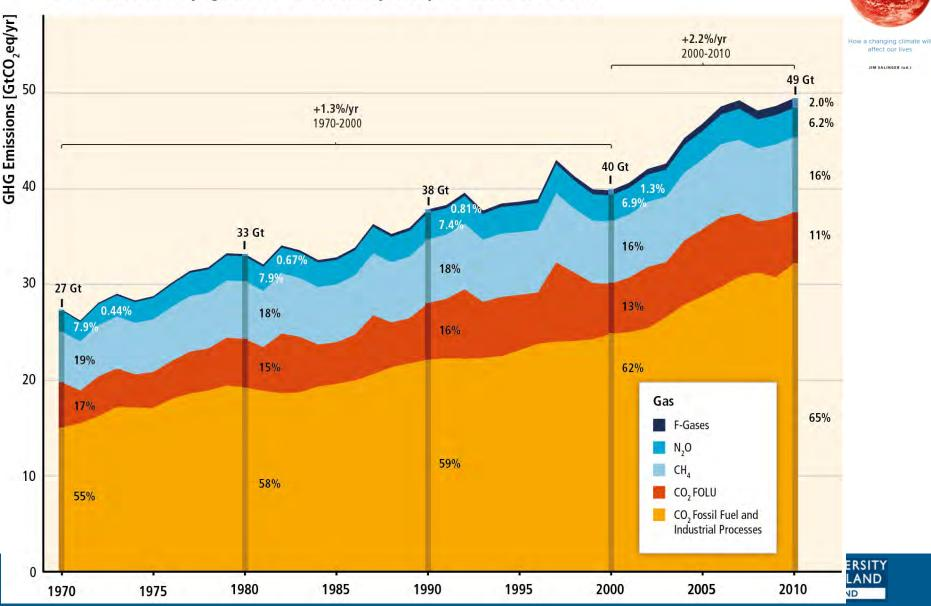








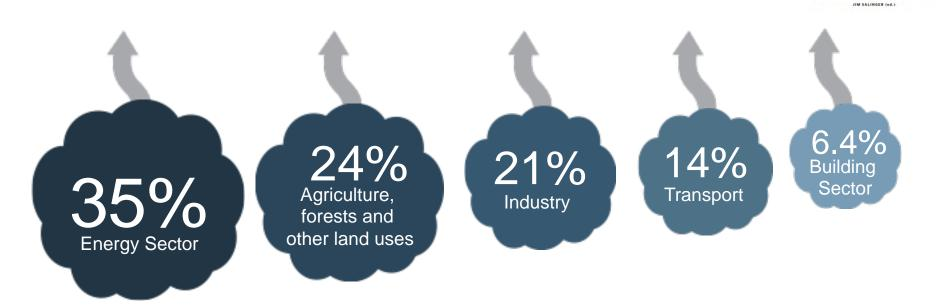
Total Annual Anthropogenic GHG Emissions by Groups of Gases 1970-2010



LIVING IN A

WARMER WORLD

### 2010 GHG emissions



Energy production remains the primary driver of GHG emissions

**AR5 WGIII SPM** 

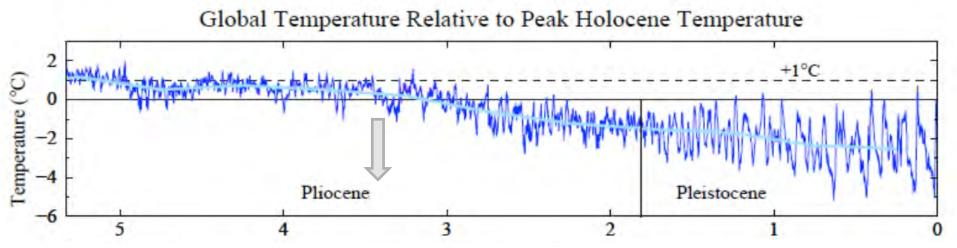
LIVING IN A

WARMER WORLD

How a changing climate affect our lives







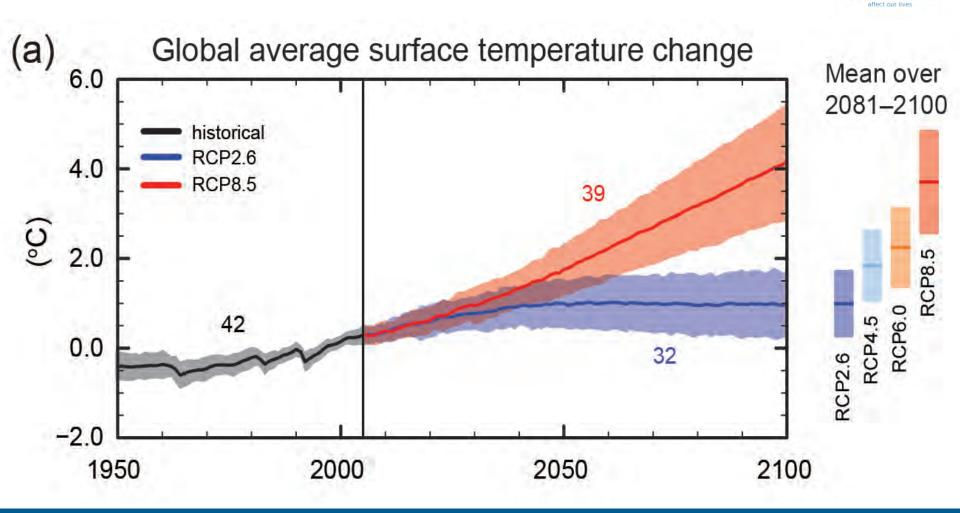
- The Mid-Pliocene (about 3.3 to 3.0 Ma) is the most recent time in Earth's history when mean global temperatures were substantially warmer for a sustained period, at about 2 to 3°C above 1971-2000;
- Atmospheric CO<sub>2</sub> concentrations estimated to be between 360 to 400 ppm);
- Sea level were in the order of 10 metres above modern levels.



### Future projections

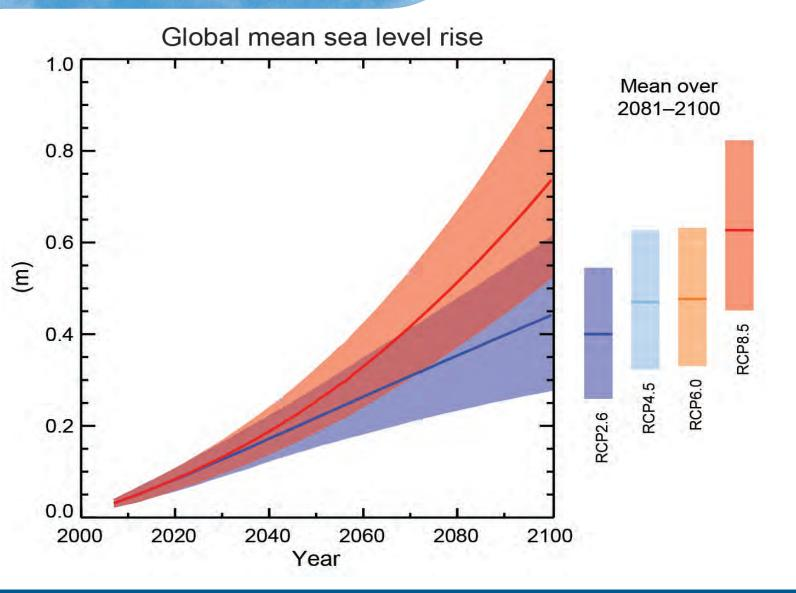
#### LIVING IN A WARMER WORLD





OF AUCKLAND

# Future projections





LIVING IN A WARMER WORLD

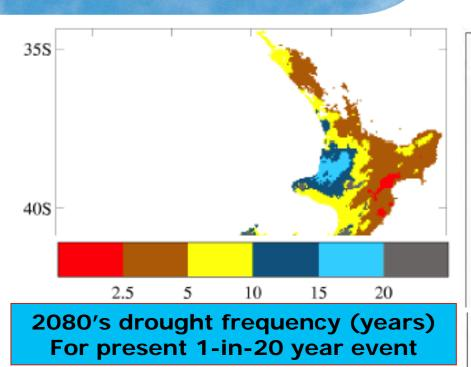
How a changing climate

affect our lives

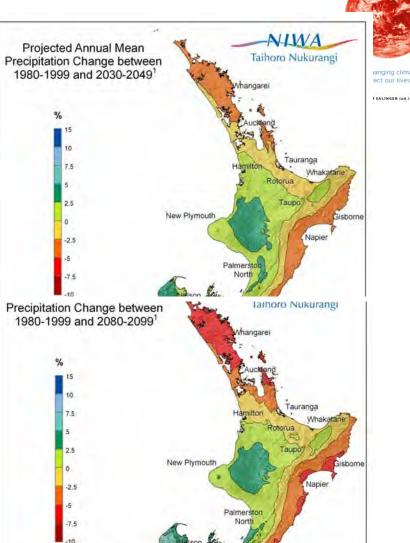
JIM SALINGER (ed.)

### **Future projections**

#### LIVING IN A WARMER WORLD



- By 2030s about 1°C warmer, less frost, and drier;
- By 2090s about 2°C hotter, drier, more hot days;
- More westerlies;
- Becomes more droughty.





### Impacts:coasts

- Sea level is expected to rise between 50 -120 cm by 2100, then continue;
- Humanity is faced with three adaptations:
  - retreat: abandoning coasts or islands;

 accommodate: changing infrastructure, plan appropriate use of coastal zones, storm- surge shelters;

- protect: extending barriers or dykes.

The British Government in the 1990s commissioned a survey of all coastlines and decided where to retreat and where to protect;

• 12 of NZ's 15 largest towns and cities are near or at sea level!

#### LIVING IN A WARMER WORLD

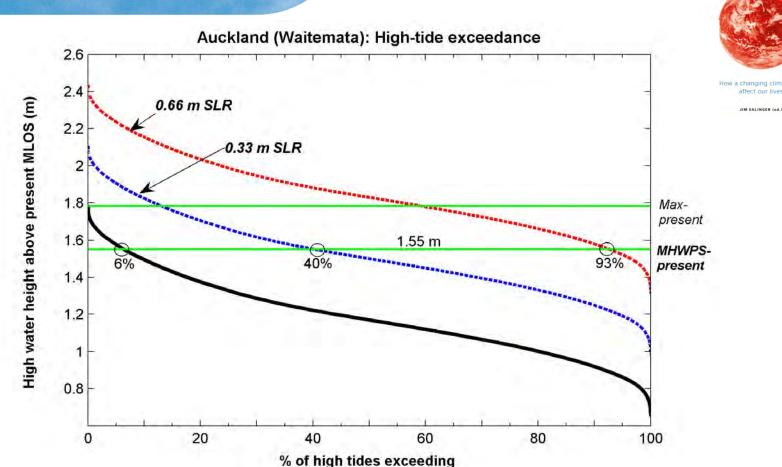






### Impacts: coasts





High tide exceedance curves based on a simulation of 100 years of tides at the Port of Auckland (Waitemata Harbour) for the present day relative to mean level of the sea (MLOS - black line) and for a 0.33 m rise in sea level (blue line) and a 0.66 m rise in sea level (red line).



### Impacts: coasts

### 23 January 2011



### 3 metre rise



LIVING IN A WARMER WORLD

### Impacts: coasts

#### LIVING IN A WARMER WORLD



How a changing climate will affect our lives

JIM SALINGER (ed.)



Climate change impacts on Mean High Water Spring and 1% Annual Exceedance Probability water levels Auckland harbour frontage determined for the 2150s red (continuous line along coast) and orange (land areas below contour) relative to the present day.



### Impacts: infrastructure

Duration – Frequency for Manukau (Auckland) for 2080s, for mid-range emissions temperature scenarios

#### Pakuranga

										12	
ARI (y)	10m	<b>20</b> m	30m	60m	2h	6h	12h	24h	48h	h	
2	71	49	40	27	18	8	5	3	2	1	
5	92	63	52	37	24	11	7	4	2	2	
10	106	73	60	43	29	13	8	4	3	2	
20	119	82	67	49	33	15	9	5	3	2	and the second
50	136	94	77	58	39	18	10	5	3	3	
60	140	96	79	59	40	18	11	5	3	3	and the second
80	145	100	82	61	41	19	11	6	3	3	
100	149	102	84	63	43	19	11	6	3	3	

E.g. a 1-hour 20-year event at Pakuranga of **37** mm/hour is expected to have a recurrence interval of about 5 years by the 2080s – frequency quadruples on today!

Engineering Quality Standards (EQS) which outlines the functional requirements and design standards - design rainfall intensity curves on which the design of stormwater infrastructure and road drainage works relies.

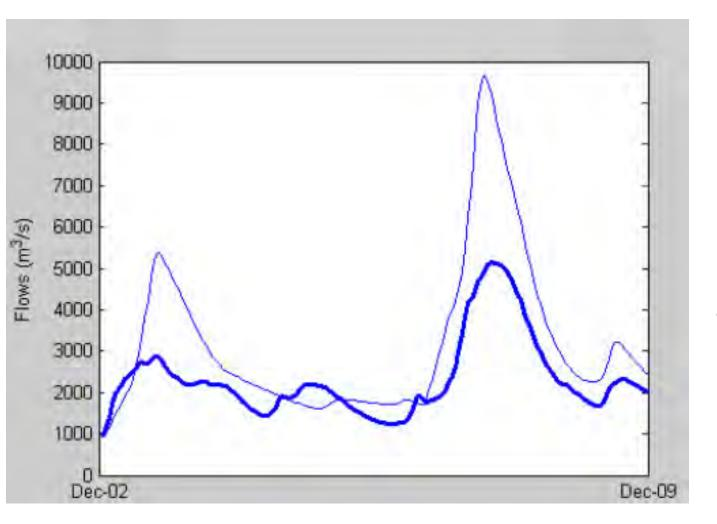


LIVING IN A

WARMER WORLD

affect our lives

### Impacts: infrastructure



WARMER WORLD

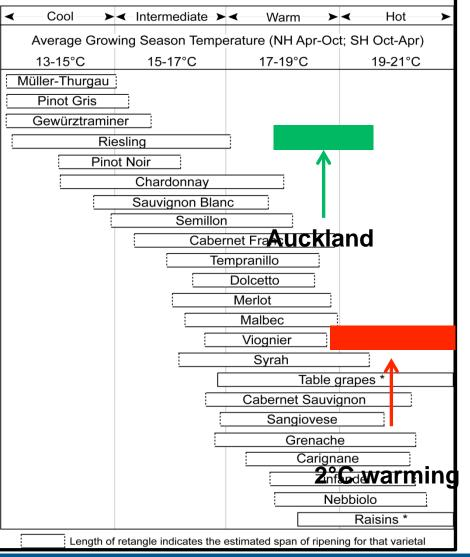
LIVING IN A

Example of present day (bold) and 2080s flood flow (Westport)

OF AUCKLAND

# Agriculture: Wine

### Grapevine Climate/Maturity Groupings






JIM SALINGER (ed.)

- Wine production limited to 13 – 21°C growing season;
- Outside this range wine growth is possible, but quality poor;
- Auckland with 2°C warming is 19 - 21°C for the growing season;
- Wine styles will be Grenache through to raisins;
- Warmer climate brings more pest and disease pressure.

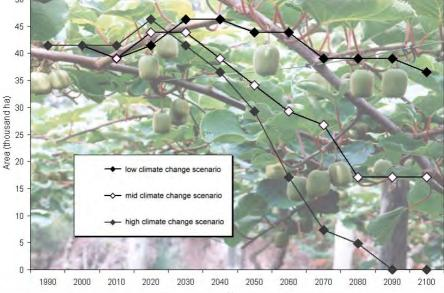


# Agriculture: Crops

- Hayward kiwifruit production may become uneconomic in Auckland over the next 50 years, due to a lack of winter chilling;
- Sub-tropical crops such as avocados and citrus will benefit from a trend towards warmer average conditions;
- Some tropical fruit crops can presently be grown in localised micro-climates in Auckland but it is likely that opportunities for these crops will increase.

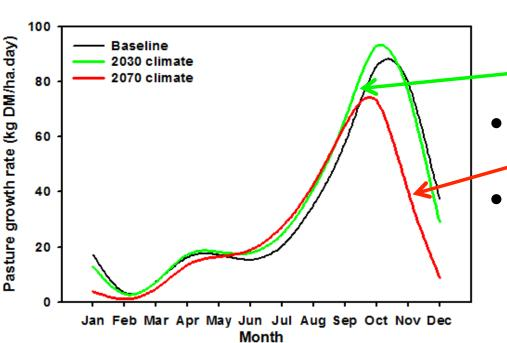


JIM SALINGER (ed.)





# Agriculture



- For pastures, warming produces little change in lower rainfall temperate regions;
- With more warming yield lowers quite dramatically;
- Less productive subtropical grasses more dominant (paspalum, kikuyu);
- Several pest plants, such as lantana, could become a serious pest.



LIVING IN A WARMER WORLD

Pasture production SE Australia

## **Fisheries**



#### LIVING IN A WARMER WORLD



How a changing climate will affect our lives

JIM SALINGER (ed.)



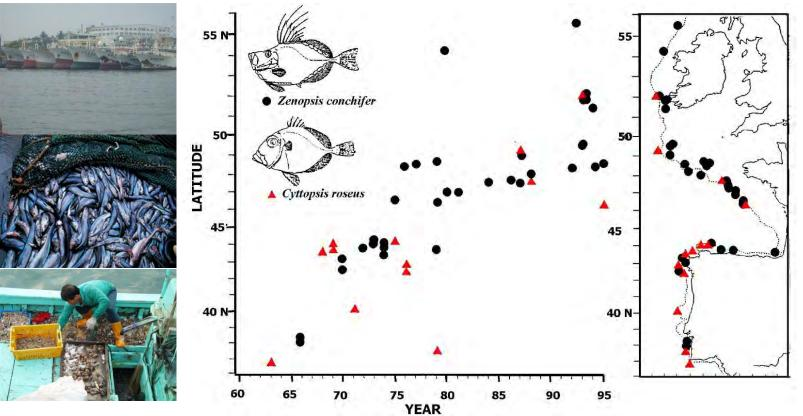
# **Fisheries**

#### LIVING IN A WARMER WORLD



How a changing climate will affect our lives

JIM SALINGER (ed.)

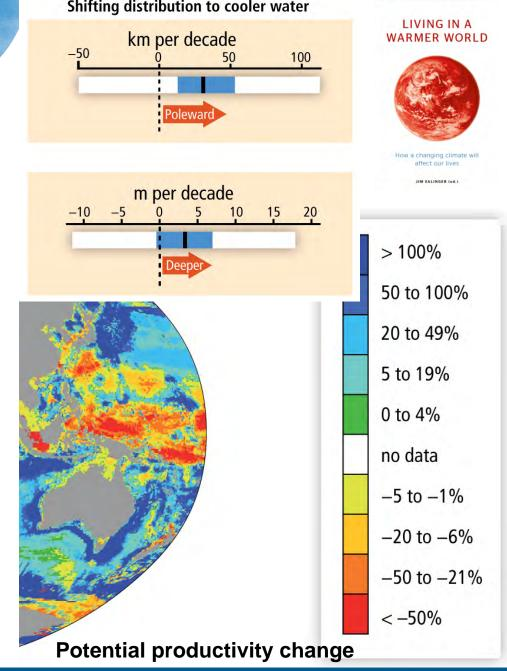


- Fish are moving poleward, life cycles changing with warming;
- Oceans are becoming more acidic;
- Climate warming only one of several pressures on fisheries.



# Fisheries

- Rising ocean temperatures and ocean acidification are altering marine life;
- Local fisheries will migrate south;
- Shell fisheries may be threatened as seas become more acidic;
- Reducing fishing pressure a triple win – more resilient populations and marine life.





# Health

#### LIVING IN A WARMER WORLD



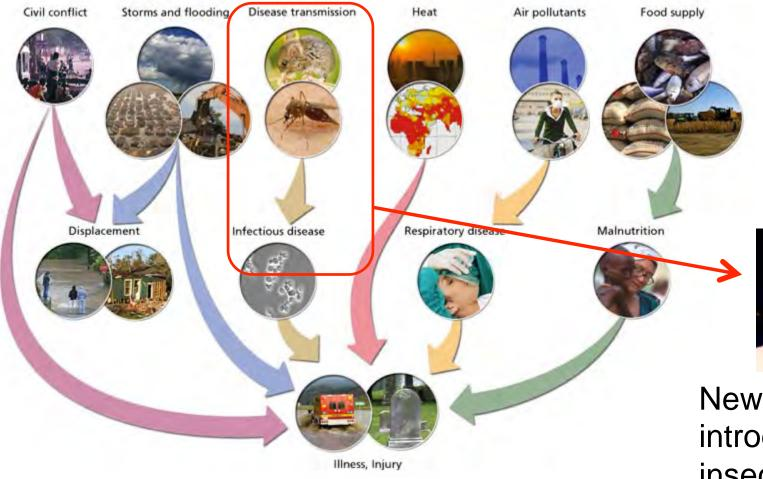
How a changing cl affect our li JIM SALINGER



New diseases introduced by insect vectors e.g. dengue



**Climate Change Effects on Human Health** 



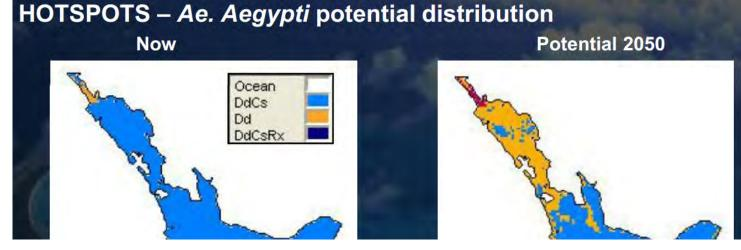
# Health

#### LIVING IN A WARMER WORLD



affect our lives

JIM SALINGER (ed.)



**Temperature** increase

- Increases biting activity;
- Increases reproductive rate therefore abundance;
- Extends or intensifies transmission season impacts age groups exposed;
- EIP 7 days at 32°C, 21 days at 13°C

Rainfall changes

- Increased rainfall can increase mosquito abundance;
- Decreased rainfall can also increase abundance through water storage behaviours.



# Pacific climate change





How a changing climate affect our lives



- Cyclone Heta on Tonga, Niue, and American Samoa was estimated at \$150 million dollars (2004 USD);
- Heta precipitated a massive relief and cleanup operation that lasted throughout 2004;
- New Zealand's 20,000-strong Niuean
   population (mainly in Auckland) raised funds
   and providing volunteers to help in Niue;
- The Pacific is Auckland's front yard disasters in the Pacific impact.



# Pacific climate change

- Pacific communities very connected to homelands;
- Auckland Pacific communities need to be strong to assist build resilience;
- Build resilience and allow people to stay in their homes, but the risk of displacement and relocation is a Pacific reality;
- Planning for response when movement is unavoidable;
- The Pacific is Auckland's front yard – building capacity now is high priority.



LIVING IN A

WARMER WORLD

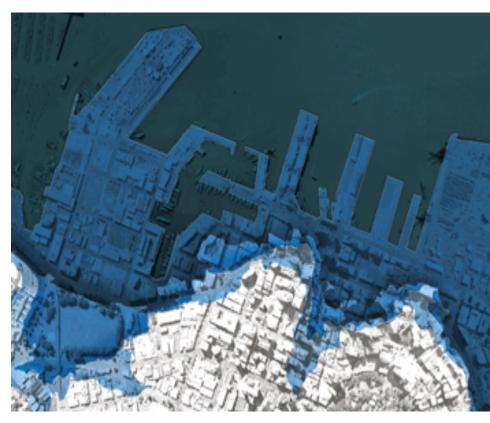
Low-lying Pacific nation of Kiribati must plan to relocate population if seas rise due to global warming, said President Anote Tong





# **Concluding remarks**

- Increases in greenhouse gases are causing the climate system to warm;
- Observations show unequivocal warming of the climate system;
- Auckland temperatures have warmed about 1°C in the last 100 years;
- Sea level rise from 1899 to 2014 is in the order of 18 cm;
  Temperatures are projected to increase 2°C or more by 2100;
- Sea levels keep rising.






LIVING IN A WARMER WORLD


low a changing climate

affect our lives

### **Concluding remarks**









### **Concluding remarks**

*"In my personal value frame, it is already a few decades too late for having implemented some policy measures against such risks.....* 

beyond a few degrees Celsius of warming —it is likely that many 'dangerous' thresholds will be exceeded.....

uncertainty is no longer a responsible justification for delay. "

Stephen H Schneider

