

Median Value = \$150,000 \times 1% for City Property Tax = $\frac{$1,500}{$}$ taxes/yr.







-\$3,300 cost/yr.




- \$4,000 cost/yr.

- **\$7,150** cost/house





Behavioral Economics



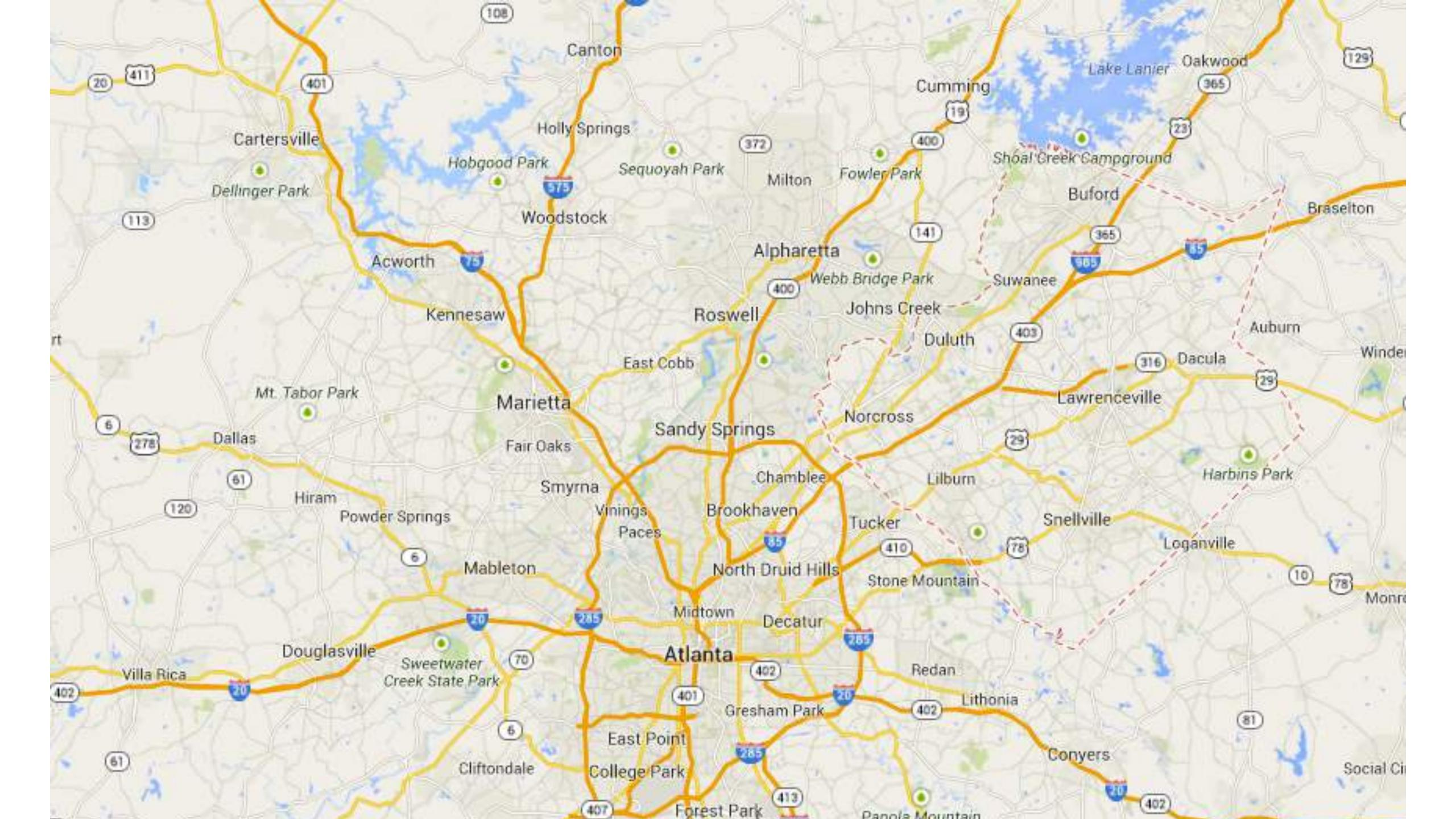
"You are about to show me shadows of the things that have not happened, but will happen in the time before us."

Ebenezer Scrooge
The Ghost of Christmas Yet to Come
A Christmas Carol




What are the numbers for Gwinnett County?

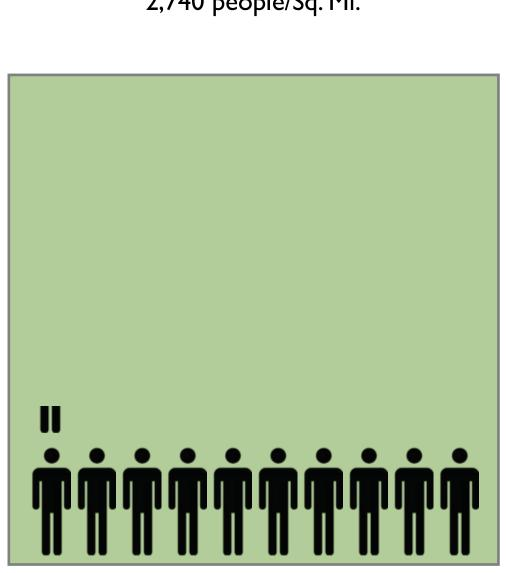




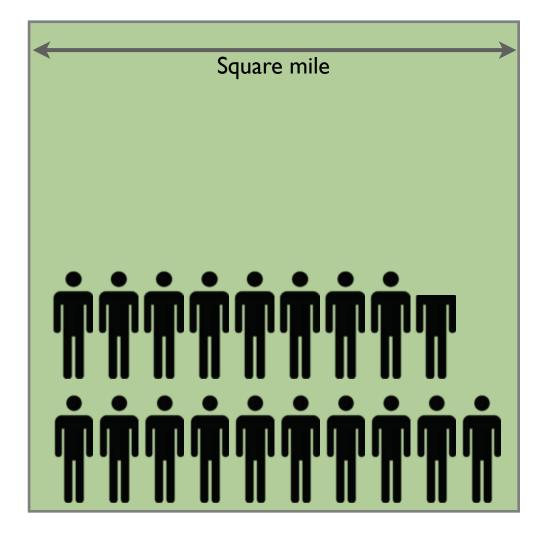
Density - People per Square Mile



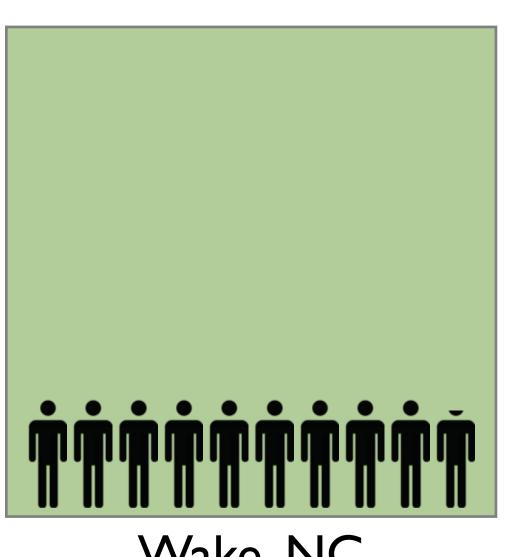
DeKalb, GA 2,740 people/Sq. Mi.



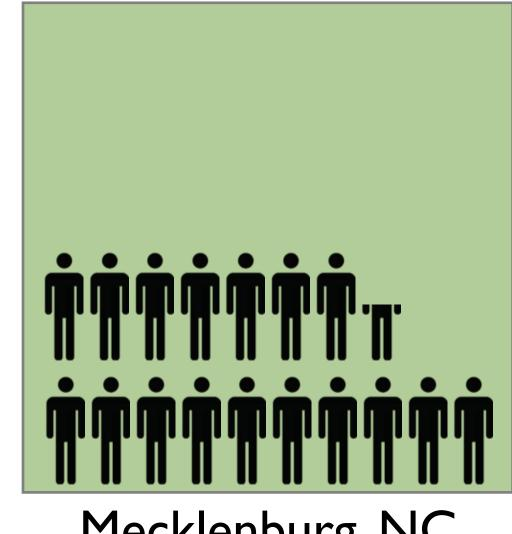
Travis, TX
1,034 people/Sq. Mi.




Gwinnett, GA
1,871 people/Sq. Mi.



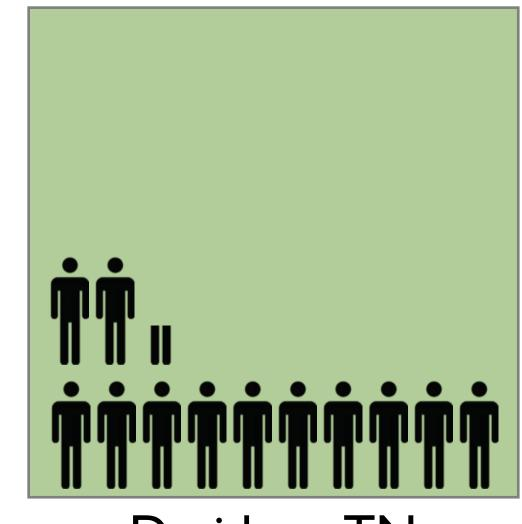
Wake, NC 992 people/Sq. Mi.




Mecklenburg, NC 1,756 people/Sq. Mi.



Buncombe, NC 344 people/Sq. Mi.

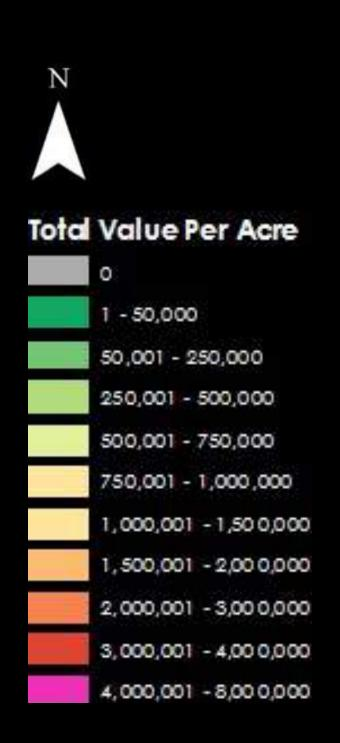


Davidson, TN 1,243 people/Sq. Mi.




Orange, NC 313 people/Sq. Mi.

Gwinnett County, GA Total Value Per Acre





Gwinnett County, GA Total Value Per Acre





Total Value Per Acre

1 - 50,000

50,001 - 250,000

250,001 - 500,000

500,001 - 750,000

750,001 - 1,000,000

1,000,001 - 1,50 0,000

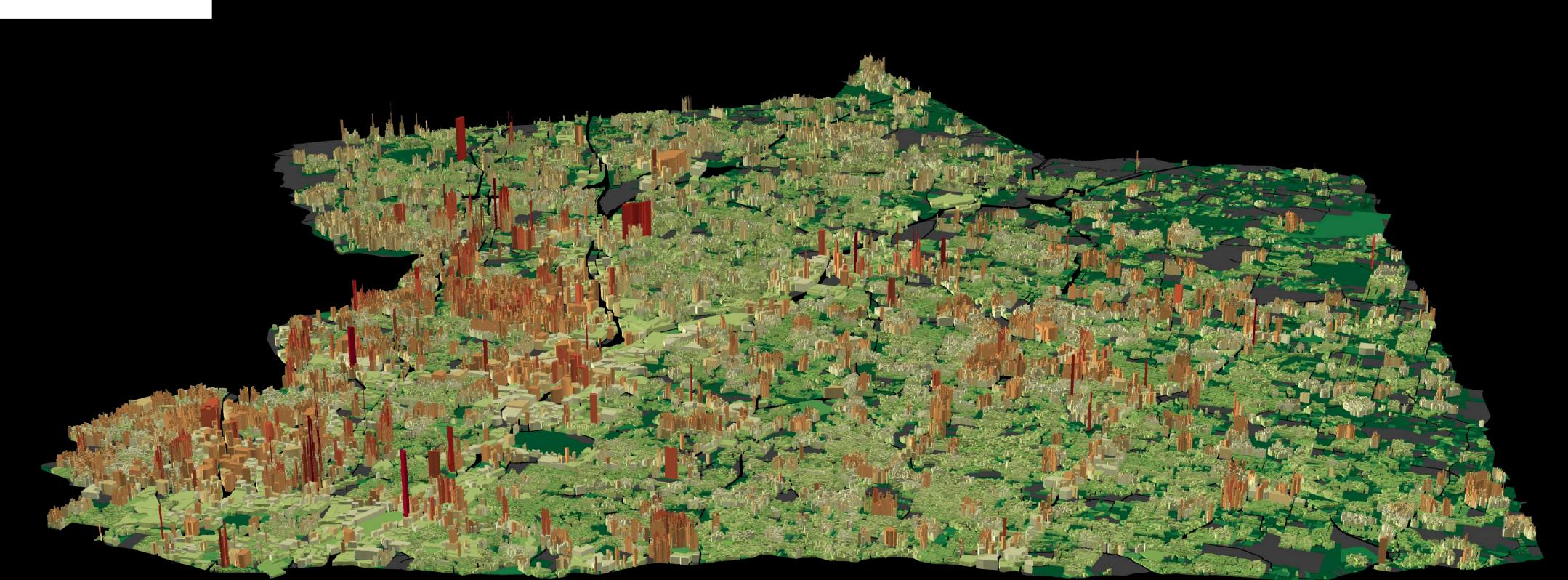
1,500,001 - 2,000,000

2,000,001 - 3,000,000

3,000,001 - 4,000,000

4,000,001 - 8,00 0,000

Gwinnett County, GA Total Value Per Acre





Total Value Per Acre

1 - 50,000

50,001 - 250,000

250,001 - 500,000

500,001 - 750,000

750,001 - 1,000,000

1,000,001 - 1,500,000


1,500,001 - 2,000,000

2,000,001 - 3,000,000

3,000,001 - 4,000,000

4,000,001 - 8,000,000

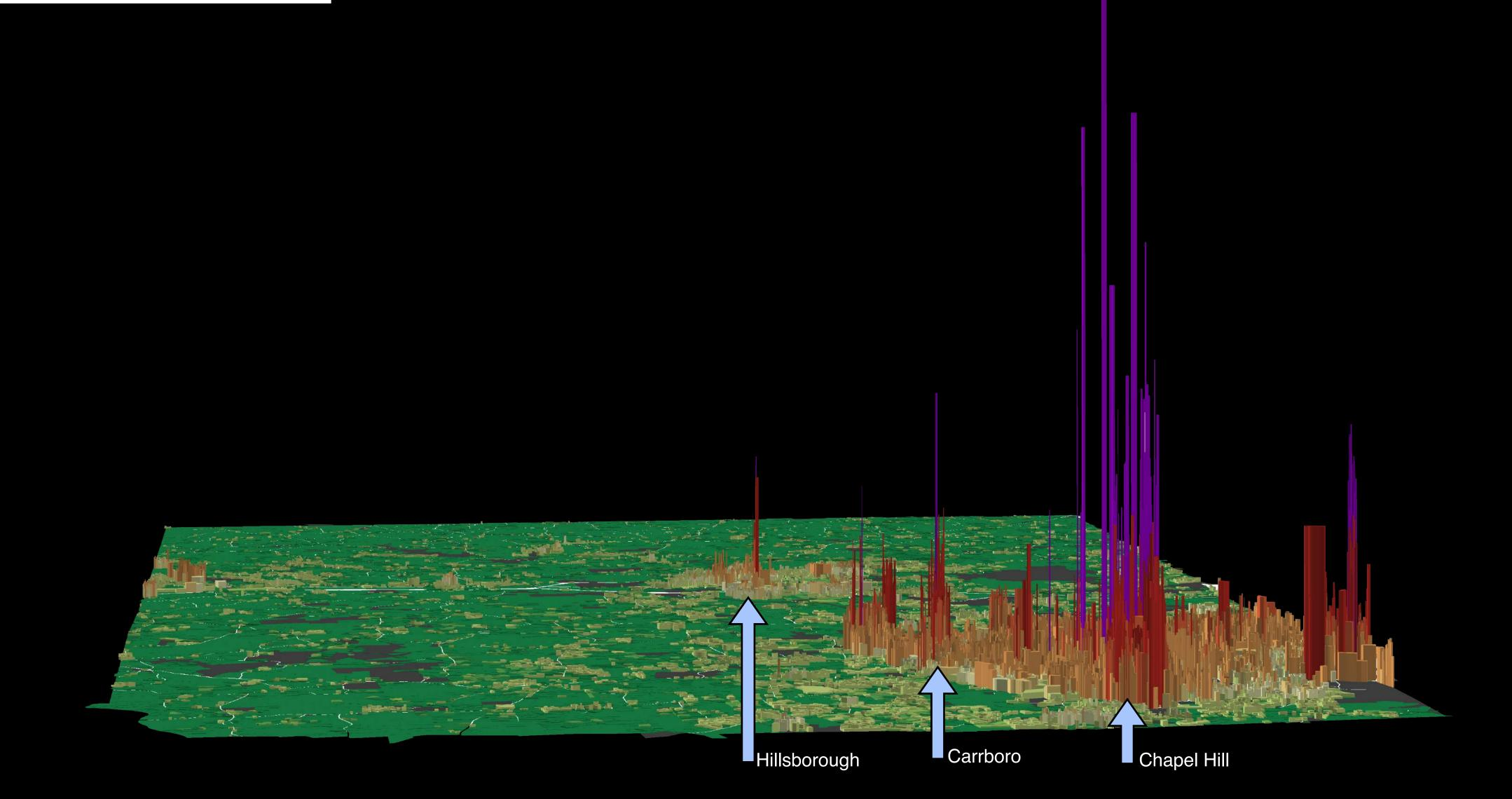
Gwinnett County, GA Total Value Per Acre (elevation)




Total Value Per Acre

- 1 50,000
- 50,001 250,000
 - 250,001 500,000
 - 500,001 750,000
- 750,001 1,000,000
- 1,000,001 1,50 0,000
- 1,500,001 2,000,000
- 2,000,001 3,000,000
- 3,000,001 4,000,000
- 4,000,001 8,000,000

Orange County, NC Total Value Per Acre



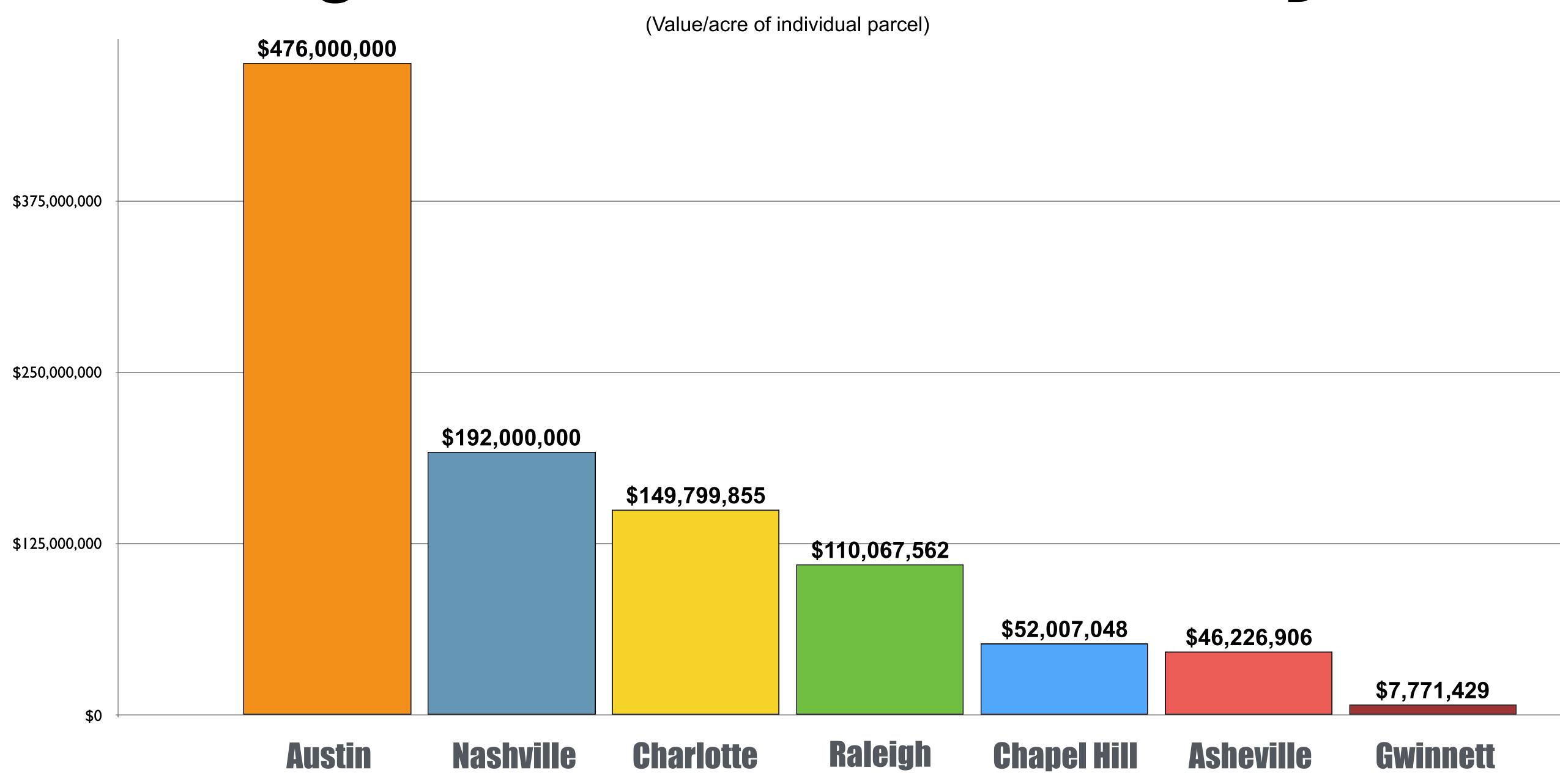
Gwinnett County, GA Total Value Per Acre (elevation)



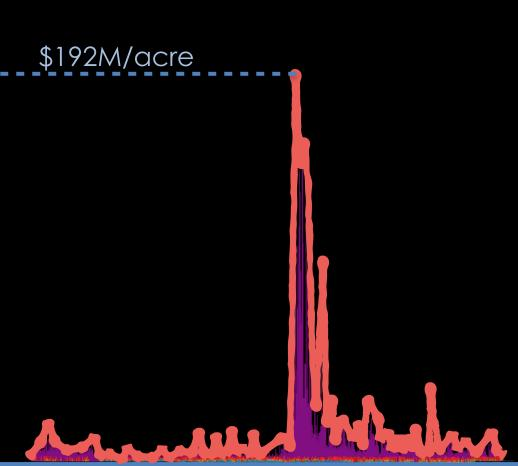
Total Value Per Acre

- 1 50,000
- 50,001 250,000
 - 250,001 500,000
 - 500,001 750,000
- 750,001 1,000,000
- 1,000,001 1,50 0,000
- 1,500,001 2,000,000
- 2,000,001 3,000,000
- 3,000,001 4,000,000
- 4,000,001 8,000,000

Highest Value of in Each Community



County Comparisons Total Value Per Acre



Nashville Austin Lawrenceville

\$476M/acre

Davidson County, GA pop. 648,300 1,243 people/sq.mi.

Travis County, TX pop. 1,096,000 1.034 people/sq.mi.

\$8M/acre

Gwinnett County, GA pop. 812,000 1,874 people/sq.mi.








Corbellment Honfleur, Normandy

Houses from the Middle Ages corbelled wood-sides to avoid paying a tax based on the ground level surface.

People added on more space by stacking up larger and larger floors. Some houses that faced each other would nearly touch each other, which increased the risk of fires spreading!

King Francois I banned this type of architecture (1515-1547).






The Window Tax

1696-1851, by King William III

Window tax consisted of:

- 1. a flat-rate house tax per house and,
- 2. a variable tax for # windows > 10
- 3. Between 10 and 20 = 4 shillings, and
- 4. Those > 20 = 8 shillings.







François Mansart, architect

(1598-1666)

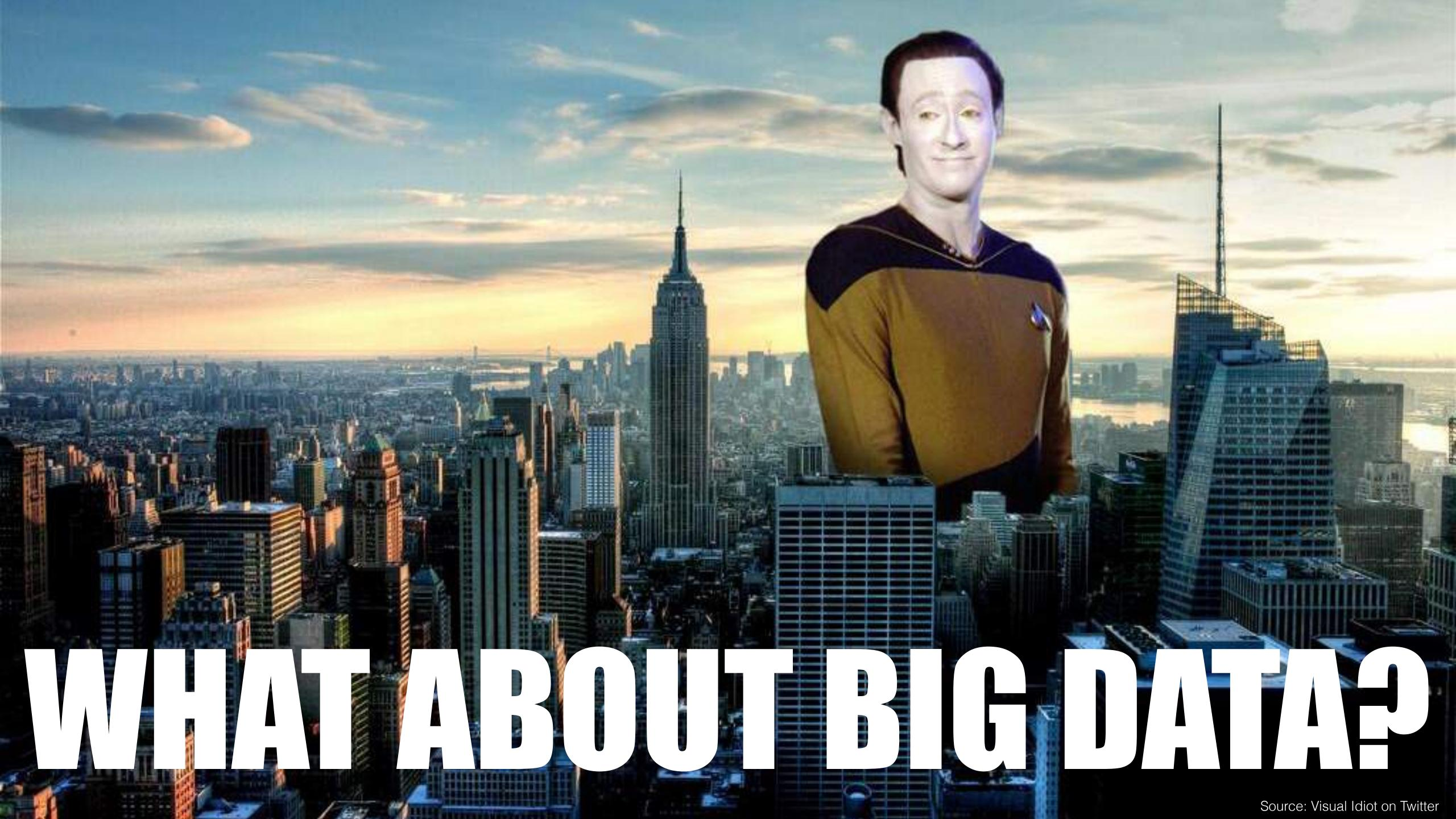
His treatment of high roof stories gave rise to the term "Mansard roof"

At the time, only the number of floors below the "roof", were considered part of the building.





WHAT ABOUT BIG DATA?







Asheville \$18.7B (NZD)



Market Value \$200M (NZD)

Source: <u>Bloomberg.com</u>

http://www.stuff.co.nz/sport/rugby/all-blacks/73303781/All-Blacks-brand-heads-towards-500m-but-success-on-the-pitch-is-vital



\$18.7B (NZD)

Market Value

\$200M (NZD)

93.5 Source: Bloomberg.com

http://www.stuff.co.nz/sport/rugby/all-blacks/73303781/All-Blacks-brand-heads-towards-500m-but-success-on-the-pitch-is-vital









